

60W Single Port Multi-Gig Power-over-Ethernet IEEE802.3bt Power Injector





Features

- Compliant with IEEE802.3bt Standard
- Compliant with Phihong Proprietary 12/5K Detection
- 4 Pair Powering +3, 6, 4, 5/-1, 2, 7, 8
- Non-Vented Case
- Multi-Gigabit Data Rates (2.5G, 5G, 10G)
- DoE Level VI Compliant
- ErP/Ecodesign Directive 2009/125/EC Regulation EU 2019/1782 Compliant
- CoC Version 5 Tier 2 Compliant
- Full Protection OCP, OVP
- Limited Power Source (LPS)
- 1-year Warranty

Applications

- IP telephones
- Wireless Network Access Points
- Security Cameras
- Bluetooth[®] Access Points
- WiMAX® Access Points



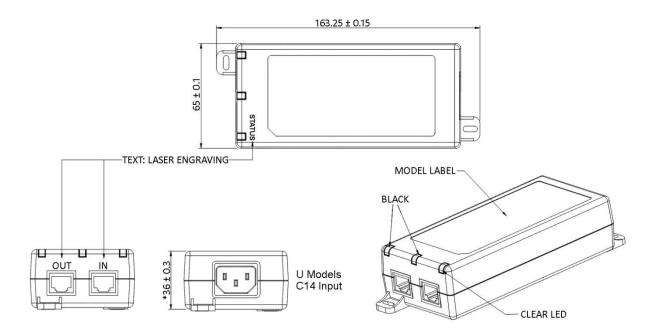
POE60U-1BT Specifications¹

	Model	POE60U-1BTE-R	POE60U-1BT-2-R	POE60U-1BT-5-R	POE60U-1BT-X-R		
_	DC Output Voltage	56.0V					
Output	Max Current	1.07A					
	Output Power	60W @40°C; 30W @50°C					
	Data Speed	1G	2.5G	5G	10G		
	Regulation	53-57VDC					
	Ripple & Noise P-P(max) ²	200mV					
Input	AC Input Voltage Range	90 to 264VAC					
	AC Input Frequency		47 to	63Hz			
	Input Current	0.2A (RMS) max for 90VAC, 1.2A (RMS) max for 240VAC					
	In-rush Current	40A for 115VAC, max load; 80A for 230VAC, max load					
	No Load Power Consumption at 115VAC Input	0.066W	0.071W	0.076W	0.068W		
put	No Load Power Consumption at 230VAC Input	0.112W	0.114W	0.118W	0.115W		
	115VAC Average Efficiency ³	88.61%	88.17%	89.78%	89.55%		
	230VAC Average Efficiency ³	90.03%	89.84%	89.04%	90.45%		
	230VAC 10% Load Efficiency ³	84.71%	84.43%	83.01%	85.39%		
	Leakage Current		3.5mA max at	264VAC/50Hz			
Protections	Over-Voltage	<120V					
	Over-Current	Output #1 <650mA; Output #2 <650mA; Output #1 and #2 <1500mA					
	Short Circuit	The output can be shorted permanently.					
Environmental	Operating Temperature	-10°C to +60°C					
	Non-Operating Temperature	-20° to +65°C					
	Operating Humidity	5 to 90% RH max					
	Dielectric Withstand (HI-POT)	Primary to Secondary: 4242VDC for 1 min, 10mA Primary to Earth Ground: 2121VDC for 1 min, 10mA					
	Insulation Resistance	Primary to Secondary: >10M ohm for 500VDC Primary to Earth Ground: >10M OHM 500VDC					
	Standards	cULus 60950-1, cULus 62368-1, IEC 60950-1, IEC 62368-1					
Safety Approvals and	EMI Emissions	FCC Part 15 Class B, CAN ICES-003(B)/NMB-003(B), EN 55032/CISPR 32 Class B Conducted and Radiated					
EMC	Harmonic Current Emissions	IEC 61000-3-2					
	Voltage Fluctuations & Flicker	IEC 61000-3-3					
	Immunity	EN 55035/CISPR 35: IEC 61000-4-2 (Contact: ±6KV, Air: ±8KV), IEC 61000-4-3, IEC 61000-4-4, IEC 61000-4-5 (± 2kV), IEC 61000-4-6, IEC 61000-4-8, IEC 61000-4-11					
	Dimensions (L x W x H)	163.25mm (6.43in) x 65.0mm (2.56in) x 36.0mm (1.42in)					
Mechanical	Weight	500g					
	Input Connector	IEC320 C14					
	Output Connection	+pins 3,6,4,5/ -pins 1,2,7,8					
	Data In/Output Connector	Shielded RJ45					
	LED Indicators	Solid Green – Power good and output "ON" Blink Amber (short, slow) – Waiting for Valid Connection/Detection 4.5.3 Blink Amber (long, fast) – Fault Condition (Over Current or Shorted) 4.5.4 Blink Amber & Green – Detection is Invalid					

Notes	 The specifications defined are at ambient temperature of 25°C, unless otherwise specified. 20MHz bandwidth frequency oscilloscope, add a 0.1μF multilayer Cap. and Low ESR Electrolytic Cap. (10μF) at output connector terminals (nominal line voltage, full load). Efficiency is measured after 30 minutes burn-in.
-------	---



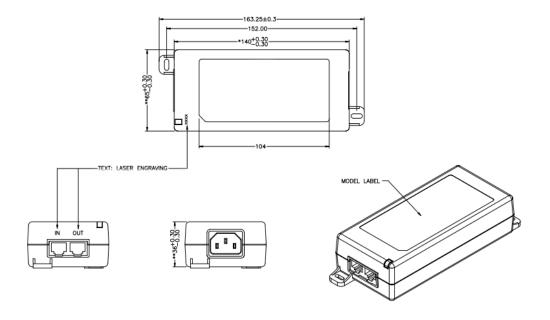
Outline Drawing POE60U-1BTE-R





Outline Drawing

POE60U-1BT-2-R, POE60U-1BT-5-R, POE60U-1BT-X-R





Supplier's Declaration of Conformity 47 CFR § 2.1077 Compliance Information

Phihong USA Corporation 47800 Fremont Boulevard Fremont, CA 94538 Telephone: (510) 445-0100 www.phihong.com

This device complies with/The devices in this product series comply with part 15 of the FCC Rules. Operation is subject to the following two conditions: (1) This device may not cause harmful interference, and (2) this device must accept any interference received, including interference that may cause undesired operation.

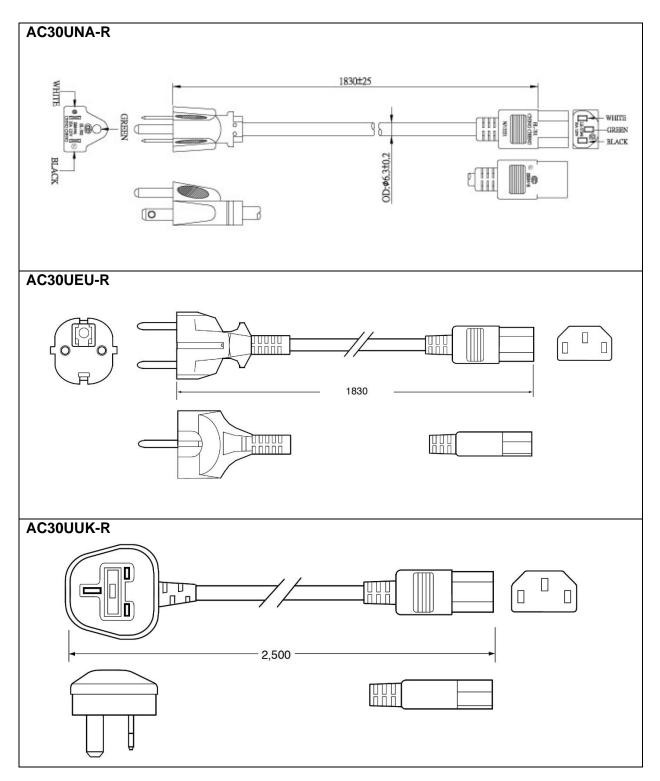


C14 Line Cords - Sold Separately

Model		AC30UNA-R	AC30UEU-R	AC30UUK-R
	Plug Type	North America NEMA 5-15P	Continental Europe CEE 7VIII	United Kingdom BS 1363
	Connector	IEC320 C13	IEC320 C13	IEC320 C13
	Wire Size	18 AWG	0.75mm	1.0mm
Specifications	Temperature	60°C	70°C	70 °C
	Amperage Rating	10A	6A	10A
	Voltage Rating	125V	250V	250V
	Cable Length	1830mm	1830mm	2500mm
Safety Appro	ovals	CSA; UL	CEBEC; DEMKO; DVE; FIMKO; GOST; IMQ; KEMA; NEMKO; NF; OVE; SEMKO	BSI; Safety Mark
Photos			So III	
Pnotos		The state of the s	OF THE PARTY OF TH	The state of the s



C14 Line Cords Outline Drawings



Mouser Electronics

Authorized Distributor

Click to View Pricing, Inventory, Delivery & Lifecycle Information:

Phihong:

POE60U-1BT-X POE60U-1BT-2 POE60U-1BT-5 POE60U-1BTE